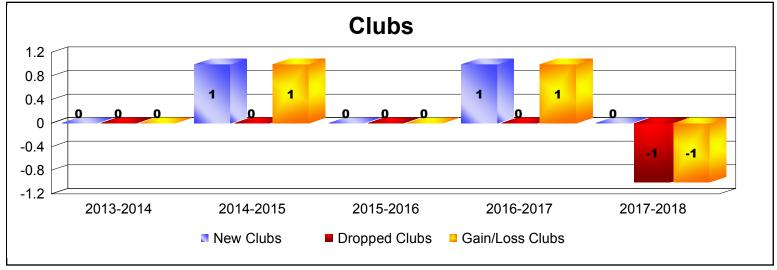
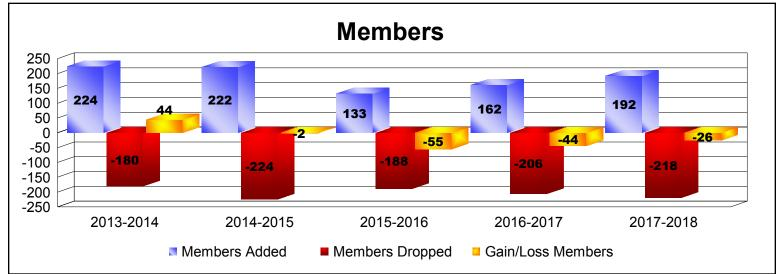
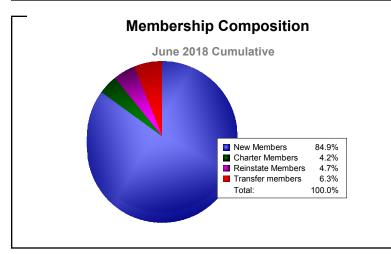
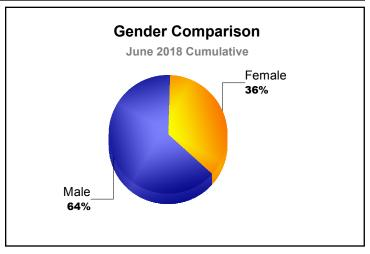
District 3 SW As of June 2018 Cumulative

Year	New Clubs	Dropped Clubs	Gain/ Loss Clubs	New Members	Charter Members	Reinstate Members	Transfer Members	Total Member Added	Total Members Dropped	Gain/ Loss Members
2013-2014	0	0	0	196	1	6	21	224	-180	44
2014-2015	1	0	1	182	27	7	6	222	-224	-2
2015-2016	0	0	0	123	0	5	5	133	-188	-55
2016-2017	1	0	1	124	22	5	11	162	-206	-44
2017-2018	0	-1	-1	163	8	9	12	192	-218	-26
Average	0	0	0	158	12	6	11	187	-203	-17









MBR0065 Page 1 of 1 8/27/2018 9:25:47AM